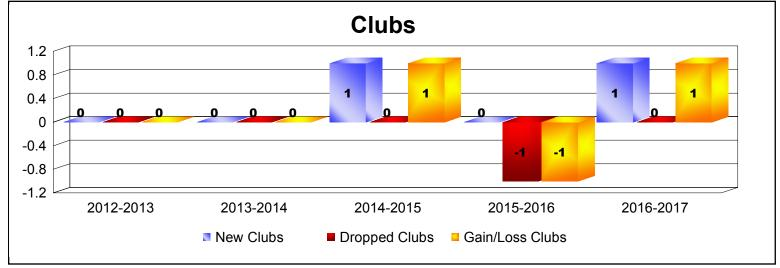
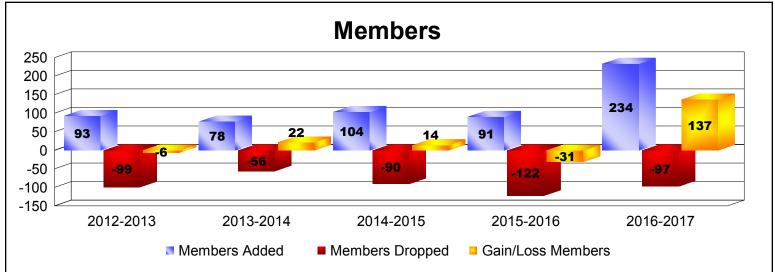
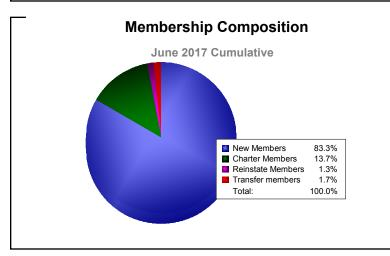
District N 3

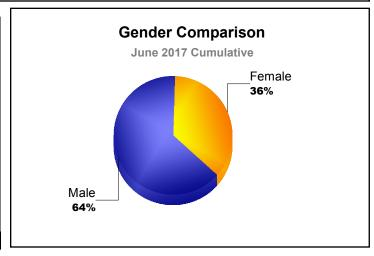
As of June 2017 Cumulative

Year	New Clubs	Dropped Clubs	Gain/ Loss Clubs	New Members	Charter Members	Reinstate Members	Transfer Members	Total Member Added	Total Members Dropped	Gain/ Loss Members
2012-2013	0	0	0	87	0	5	1	93	-99	-6
2013-2014	0	0	0	68	0	7	3	78	-56	22
2014-2015	1	0	1	73	25	5	1	104	-90	14
2015-2016	0	-1	-1	84	1	6	0	91	-122	-31
2016-2017	1	0	1	195	32	3	4	234	-97	137
Average	0	0	0	101	12	5	2	120	-93	27









MBR0065 Page 1 of 1 7/21/2017 12:53:38PM